

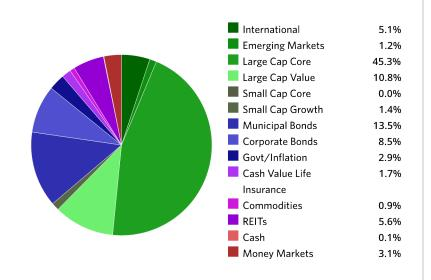
Sample Relationship



PERFORMANCE REPORT

3/13/2017 - 3/17/2017

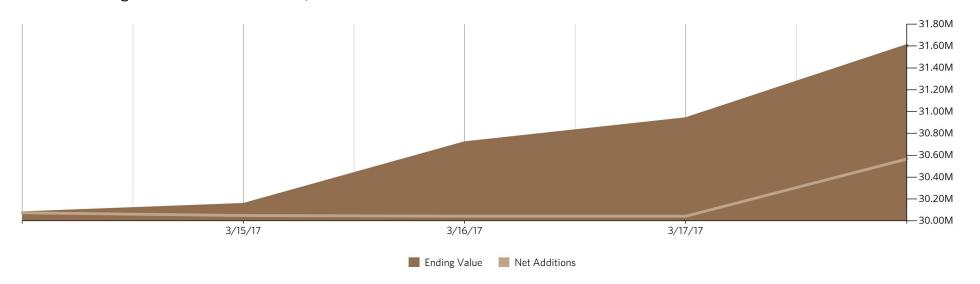
Portfolio Allocation



Activity Summary

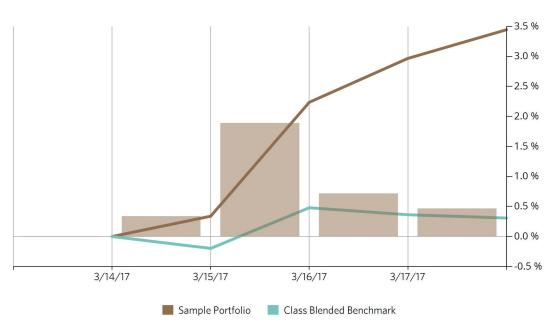
	Quarter To Date	Year To Date	Since 3/13/201	
Beginning Value	0	0	0	
Net Additions	30,566,117	30,566,117	30,566,117	
Contributions	30,597,342	30,597,342	30,597,342	
Withdrawals	-31,225	-31,225	-31,225	
Net Gain	1,037,437	1,037,437	1,037,437	
Ending Value	31,603,554	31,603,554	31,603,554	

Market Value Change Relative to Contributions/Withdrawals



Page 2 of 2

Portfolio Performance



Top Performers

		Quarter To Date
	Ending Value	Return
Sample Portfolio	31,603,554	3.4%1
1. Manual Asset	11,125,000	11.3%1
2. INVESCO DB COMMODITY INDEX TRACKING FU	268,801	2.7%1
3. VANGUARD INTERM-TERM INVESTMENT-GRAD	345,541	0.3%1
4. VANGUARD INFLATION-PROTECTED SECS ADM	1,650,426	0.2%1
5. VANGUARD HI YLD CORP BOND	16,712	0.2%1
6. VANGUARD HIGH YIELD CORPORATE FUND AD	649,835	0.2%1
7. PAYDEN HIGH INCOME CL R	18,307	0.1%1
8. GEORGIA LOC GOVT CTFS PARTN 4.75% 06/01/	194,939	0.1%1
9. GWINNETT CNTY GA DEV AUTH CTFS 5.25% 01	122,176	0.1%1
10. VIRTUS INVESTMENT PARTNERS INC SEIX FLTG	3,367	0.1%1
¹ Not held for the entire period	,	

Not held for the entire period

Account Performance Summary

				Quarter To Date	Year To Date	Since Inception
	Start Date	Ending Value	Allocation	Return	Return	Return
Sample Portfolio	3/13/2017	31,603,554	100.0%	3.4%1	3.4%1	3.4%
74718935 - Sample Account	3/13/2017	2,359,340	7.5%	-0.2%1	-0.2%1	-0.2%
89194235249 - Sample Account	3/13/2017	46,426	0.1%	-0.1%1	-0.1%¹	-0.1%
4920913587 - Sample Account	3/13/2017	17,549,664	55.5%	-0.5%1	-0.5%1	-0.5%
1362510334 - Sample Account	3/13/2017	11,125,000	35.2%	11.3%1	11.3%1	11.3%
129220155219 - Sample Account	3/17/2017	523,124	1.7%	0.0%1	0.0%1	0.0%1

¹ Not held for the entire period